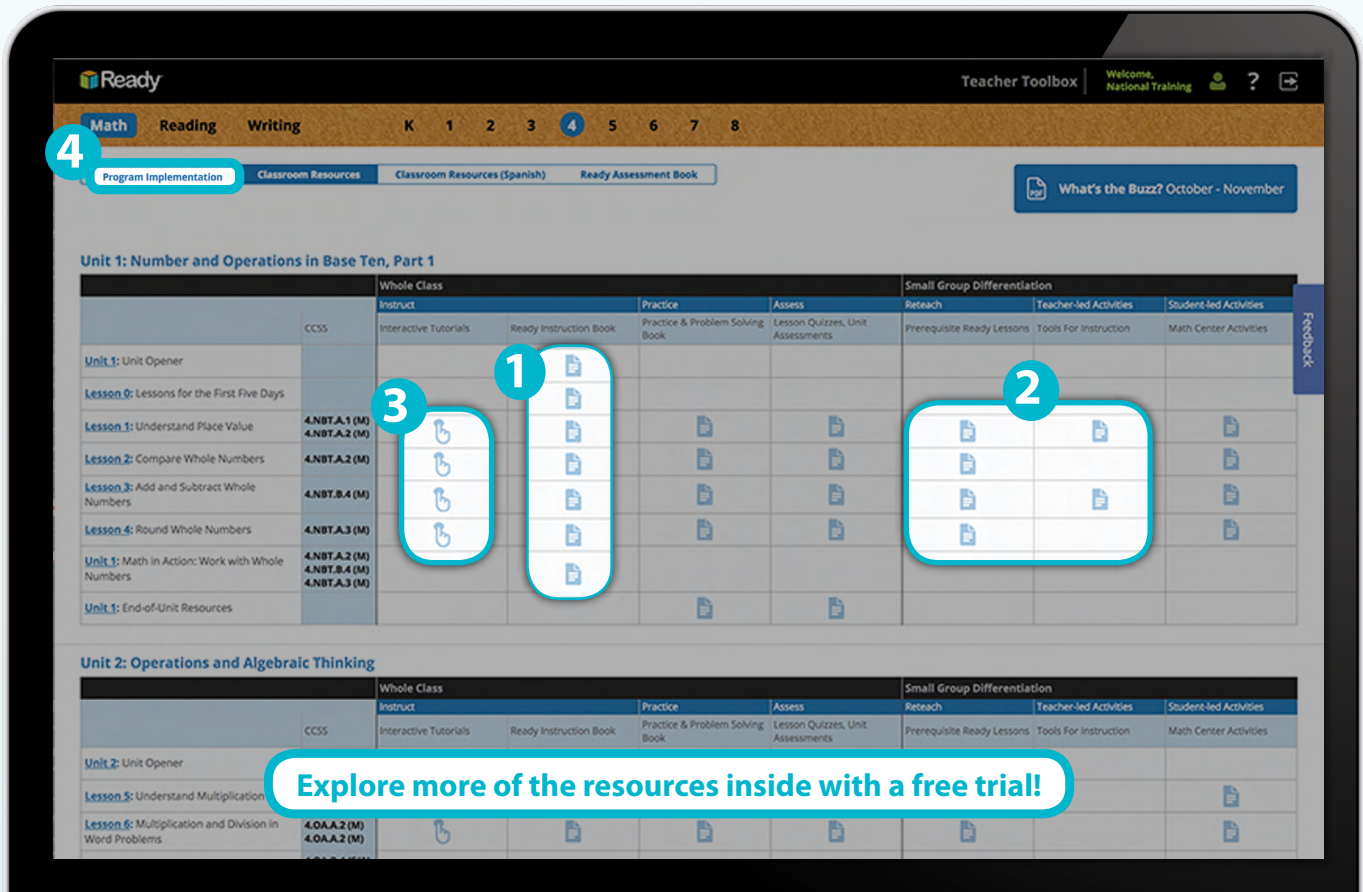


# Try out Ready Teacher Toolbox

Ready Teacher Toolbox is a digital collection of instructional resources for Grades K–8. These tools are organized by standard, so teachers can quickly find what they are looking for and differentiate instruction for their students who are performing on, below, and above grade level.

## The resources in the Teacher Toolbox can help you:

-  Provide scaffolded opportunities for students to access on-grade level instruction with **K–8 Ready lessons**
-  Reteach prerequisite standards or provide purposeful enrichment with **Tools for Instruction** and **Prerequisite Lessons**
-  Increase student participation and engagement with **Interactive Tutorials**
-  Support implementation of whole class and small group instruction with **classroom routines** and **discourse supports**



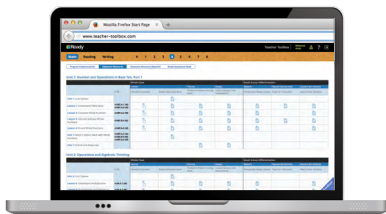
**Unit 1: Number and Operations in Base Ten, Part 1**

	CCSS	Whole Class			Small Group Differentiation		
		Interact	Ready Instruction Book	Practice & Problem Solving Book	Assess	Reteach	Teacher-led Activities
Unit 1: Unit Opener							
Lesson 5: Lessons for the First Five Days							
Lesson 1: Understand Place Value	4.NBT.A.1 (M) 4.NBT.A.2 (M)						
Lesson 2: Compare Whole Numbers	4.NBT.A.2 (M)						
Lesson 3: Add and Subtract Whole Numbers	4.NBT.B.4 (M)						
Lesson 4: Round Whole Numbers	4.NBT.A.3 (M)						
Unit 1: Math in Action: Work with Whole Numbers	4.NBT.A.2 (M) 4.NBT.B.4 (M) 4.NBT.A.3 (M)						
Unit 1: End-of-Unit Resources							

**Unit 2: Operations and Algebraic Thinking**

	CCSS	Whole Class			Small Group Differentiation		
		Interact	Ready Instruction Book	Practice & Problem Solving Book	Assess	Reteach	Teacher-led Activities
Unit 2: Unit Opener							
Lesson 5: Understand Multiplication							
Lesson 6: Multiplication and Division in Word Problems	4.OA.A.2 (M) 4.OA.A.2 (M)						

**Explore more of the resources inside with a free trial!**

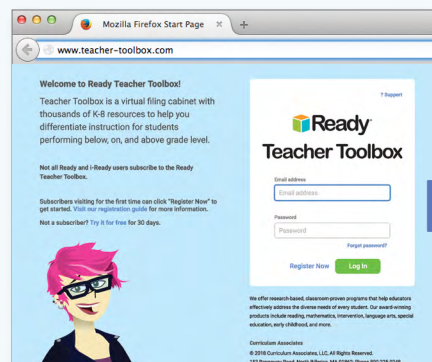


# Register and Activate Your Teacher Toolbox Trial to Gain Access

Follow the steps below to get started with your Teacher Toolbox trial.

## PART 1 START BY REGISTERING YOUR TEACHER TOOLBOX

- 1 Click on the Teacher Toolbox icon in the *i-Ready*® top navigation menu, or visit Teacher-Toolbox.com and click **"Register Now."**
- 2 Add your **email address** and create a **password**.
- 3 Enter your **first and last names**, and search for your school by **school name** or **school zip code**. Then, **select your school** from the menu provided.
- 4 Select your **role** and the **grade level** you work with.  
*Note: All users will have access to content for all grade levels.*



## PART 2 ACTIVATE YOUR TEACHER TOOLBOX TO ACCESS THE RESOURCES INSIDE

- 1 Check your **email** and **activate your account** by clicking on the link.
- 2 Log in using your email address and the password you created. Click **"Log In"** to activate your account.
- 3 When you're asked to "View or add license code," **enter your trial code** in the field provided. Then, click **"Submit"** to gain access.

**Trial Code:**

**Expiration Date:**